Annals of Agric. Sci., Moshtohor Vol. 60(4) (2022), 1247 –1254

SCREENED BY

Response of pea (*pisum sativum* l.) Grown on a sand soil to phosphoric acid and potassium humate under drip irrigation

Mohamed A. Hekal¹ and Mohamed E. Hashim²

¹Soil and Water Research Department, Nuclear Research Center, Egyptian Atomic Energy Authority, Egypt ²Plant Research center Department, Nuclear Research Center, Egyptian Atomic Energy Authority, Egypt Corresponding author: Mohamed070806@fagr.bu.edu.eg.

Abstract

To determine the effect of phosphoric-P and K-humate on pea development under drip irrigation, a field experiment on pea under drip irrigation was conducted during 2020 to assess different combinations of phosphoric acid-P (P₀, P₁ and P₂ of 0, 31 and 62 kg P ha⁻¹) and humate-K (K₀, K₁, K₂ and K₃ of 0, 50, 75 and 100 kg K ha⁻¹) given through drippers. The results demonstrated that the $P_{62}K_{100}$ treatment combination produced a high seed yield (3.66 Mg ha⁻¹). The most efficient treatment for seed P uptake was to fertilize green pea plants with 62 kg P and 100 kg K per hectare. $P_{62}K_{100}$ had the maximum K uptake by seeds at 52.72 Kg ha⁻¹. With rising K-humate and P-acid rates in low-fertility sandy soil and drip irrigation, yield of pods fresh weight increased. These results indicated that P and K interact in arid and infertile soil environments, and that employing unconventional sources enhances the growth and production of pea plants.

Keywords: Alternative-P and K, sandy soil, nutrient uptake, Pisum sativum.

Introduction

Pea (*Pisum sativum* L.) is one of the most important leguminous vegetable crops grown in Egypt and temperate regions of the world covering about 5.9 million hectare which produce about 11.7 million Mg (mega grams) (Ahemad and Khan, 2011). Pea seeds have high nutritional values due to their high contents of proteins (El-Desuki *et al.*, 2010), and carbohydrates as well as vitamins A and B (Shedeed *et al.*, 2018). Pea seeds contain about 18 to 20% dry matter which have 10 to 12% carbohydrate and 5 to 8% protein (Vural *et al.*, 2000).

Enhancement of plant height, number of branches and leaves/plant, dry weight of branches and leaves/plant and yield and its components were attributed to increasing NPK fertilizer levels (Mishra et al., 2010). The importance of P fertilizer as one of the most important nutrients has been dealt with by Tesfaye et al., (2007); Tsvetkova and Georgiev, (2007) and Loguerre (2008). The importance of K has been dealt with by Shafeek et al. (2005); Evans and Wildes (1971) and Das et al., (1975). Addition of high rate of rock-K feldspars resulted in highest yield, protein, N and K uptake by legumes (Ezzat et al., 2005). Shafeek et al. (2005) found that all growth parameters, total yield, and chemical composition in seeds of pea crop were higher with supplying of chemical forms of P and K fertilizers than those induced by addition of P and K natural sources, i.e., rock-P and feldspars-K. Potassium is involved in numerous metabolic and biochemical processes in plant cells (Rengel and Damon, 2008 and White, 2013) including regulatory and transport mechanisms (Adams and Shin, 2014).

Humic acid is containing many elements which improve the plant growth, increase membrane

permeability, photosynthesis and NPK uptake (Khan *et al.*, 2012; Javaid and Shah, 2010; Hanafy *et al.* 2010 and Barakat, *et al.*, 2015). It stimulates cytokinin (Russo and Berlyn, 1990) and auxin or gibberellin-like substance (Pizzeghello *et al.*, 2001). Khan *et al.* (2012) stated that application of humic acid increased plant height, shoot and root dry weight, number of green pods and green seeds plant⁻¹ as well as dry seeds weight plant⁻¹ of pea.

The present work was aimed at assessing the effect of applying phosphoric acid P and humate of K through drip irrigation on pea (*Pisum sativum*) grown on a sand soil and the role of alternative sources of phosphorus and potassium on enhancement of P and K and other nutrients to pea crop grown on sandy soil as well as avoiding the sparing solubility of such nutrients under alkalinity of soils.

Materials and Methods

A field experiment was carried out in the farm at Nuclear Research Center (NRC). Egyptian Atomic Energy Authority (EAEA), Abou-Zaabal, Egypt. Pea (Pisum sativum L.) cv. Master B, was the crop, irrigated through drop irrigation. The design was a randomized complete block, factorial (2 factors) in 3 replicates. Factor 1 was mineral-P; P₀, P₁, and P₂ of 0, 31 and 62 kg P ha⁻¹, respectively. Factor 2 was humate-K; K₀, K₁, K₂ and K₃ of 0, 50, 75 and 100 kg K ha⁻¹, respectively. Treatment combinations being 12 (3 P rates x 4 K rates). Plot area was 10 m². The soil was a poorly fertile sand (Table 1). P source was phosphoric acid; 316 g P L^{-1} while K source was K humate; 100 g K kg⁻¹. Each of P and K were given through the drip irrigation water. Soil analyses were carried out according to Carter and Gregorich (2008).

Table 1. Wall properties of soll of the experiment.		
Soil Property	Value	
Clay	0.2	
Silt \succ (%)	4.0	
Sand	95.8	
Texture	Sand	
pH	7.3	
EC (paste extract) (dS m^{-1})	2.91	
Organic matter (g kg ⁻¹)	0.03	
$CaCO_3$ (g kg ⁻¹)	0.00	
Available N	0.4	
Available P \succ (mg kg ⁻¹)	0.2	
Available K	13.4	

Seeding was on 16 September 2020 and harvest was on 7 November 2020 with 83-day season. All plots received N and micronutrients as recommended (170 kg N ha⁻¹) in 2 equal splits 2 and 4 weeks after sowing. Foliar sprays were done at 1200 L ha⁻¹ of 1300 mg L⁻¹ for each of Fe, Mn, Zn and Cu as chelates in sprayed at 3 and 6 weeks after sowing. At harvest samples were subjected to chemical analysis using standard methods according to **Estefan** *et al.* (2013). P was measured using UV-spectrophotometer GENWAY Model 6405 and K was measured using by flame photometer JENWAY Model PFP7.

Statistical analysis

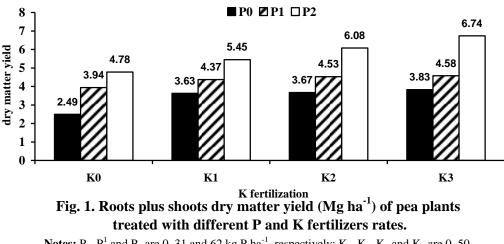
All experimental data were subjected to statistical analysis using MSTAT-C program software version 1.42.

Results and Discussion

4.1. Dry matter yields

4.1.1. Roots + Shoots dry matter yield: (Figure 1)

Application of P and K increased roots and shoots dry matter (Fig. 1). The highest of 6.74 Mg ha^{-1} was achieved by P_2K_3 (62 kg P plus 100 kg K ha^{-1}), while the lowest of 2.49 Mg ha^{-1} was by the unfertilized (P_0K_0). Application of low and moderate rates of K resulted in values of root plus shoot dry weight nearly closed to each other. This was true under all P fertilization rates. These results agree with those obtained by **Saxena** *et al.* (2003) who reported that P added at 30 kg ha^{-1} and K at 40 kg ha^{-1} gave the highest yield of beans.



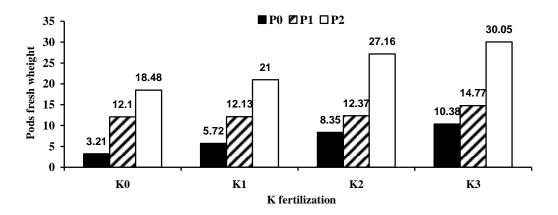
<u>Notes:</u> P_0 , P^1 and P_2 are 0, 31 and 62 kg P ha⁻¹, respectively; K_0 , K_1 , K_2 and K_3 are 0, 50,

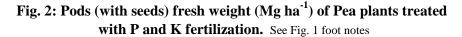
75 and 100 kg K ha⁻¹, respectively.

4.1.2. Pods fresh weight: (Figure 2)

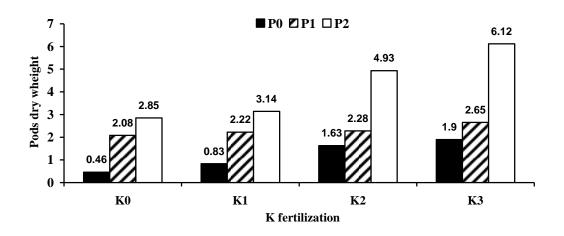
Pods fresh weight of seeds increased by P and K. The highest pods fresh weight (30.05 Mg ha^{-1}) was recorded with P_2K_3 . The lowest (3.21 Mg ha^{-1})

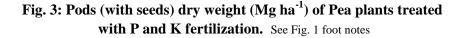
was obtained with the non-fertilized P_0K_0 . The results agree with those obtained by **Shafeek** *et al.* (2005) who found that P and K increased beans pod fresh weight.





4.1.3. Pods dry weight (with seeds): (Figure 3) Phosphorus and potassium application increased seed pods dry weight. The P_2K_3 treatment recorded the highest dry weight (6.12 Mg ha⁻¹), while the nonfertilized P_0K_0 gave the lowest (0.46 Mg ha⁻¹). **Abdullah (2014)** found that 42 kg P +16.8 kg K ha⁻¹ gave the highest dry seed pod yield of beans.





4.1.4. Pod cover dry yield: (Figure 4)

Application of P_2K_3 gave the highest pods cover dry yield (2.46 Mg ha⁻¹) while the lowest (0.29 Mg ha⁻¹) was given by the non-fertilized P_0K_0 . The findings agree with those of **Kona** *et al.* (2020) who found that combined K+P resulted in increased pod weight of mung bean.

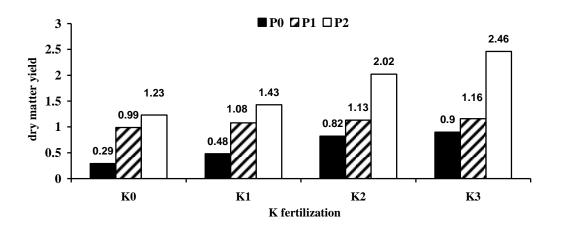


Fig. 4: Pods cover dry matter yield (Mg ha⁻¹) of Pea plants treated with P and K fertilization. See Fig. 1 foot notes

4.1.5. Seed yield: (Figure 5)

The highest seed yield of 3.66 Mg ha⁻¹ was by P_2K_3 (62 kg P plus 100 kg K ha⁻¹) which increased the seed yield by about 21 folds over those recorded for the un-fertilized (Fig. 5). These results agree with those reported by **Karim** *et al.* (2020) who found that 25 kg P + 40 kg K ha⁻¹ gave the highest seed yield of French beans. Phosphorus and potassium promote synthesis of amino acid, translocation of sugars, accumulation of carbohydrates, photosynthesis and respiration (Arif *et al.*, 2005 and

Yildirim *et al.*, **2009**). Potassium regulates the opening and closing of the stomata and improves the photosynthesis by regulating the absorption of CO_2 and plays a crucial role in photosynthesis which ultimately increases crop yield and improves grain quality (Pettigrew 2008; Zorb *et al.* 2014; Lu *et al.* 2016).

According to **Zhao** *et al.* (2001) plants deficient in K show stunted growth, yellowing of leaf edges, poor root system and reduced yields.

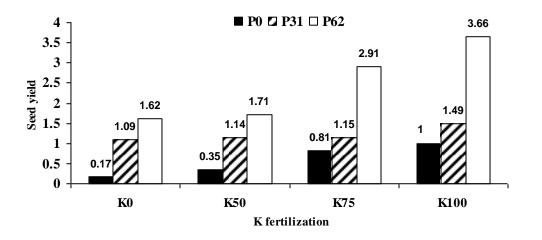


Fig. 5: Seed yield (Mg ha⁻¹) of pea plants treated with different P and K fertilizers rates. See Fig. 1 foot notes

4.2. Nutrient uptake

4.2.1. Phosphorus:

4.2.1.1. P uptake by Roots+Shoots: (Table 2)

P uptake by shoot plus roots responded positively to P and K rates (Table 2). Lowest of 5.99 kg P ha⁻¹ was by the non-fertilized followed. The highest P uptake of 17.16 kg ha⁻¹ by roots plus shoots was by P_2K_2 with a relative increase by 186% over the lowest. These results agree with those reported by **Mourice and Tryphone**, (2012) who observed that shoot and root biomass of bean (*phaseolus vulgaris* L.) and P uptake were increased with increasing rates of applied P.

	\mathbf{K}_0	\mathbf{K}_1	K_2	K_3	mean
P ₀	5.99	6.79	5.59	8.95	6.83
P_1	12.74	11.36	14.63	10.70	12.36
P_2	11.49	17.16	9.05	11.39	12.27
Mean	10.08	11.77	9.76	10.35	10.49
P_0 , P_1 and P_2 a	are 0, 31 and 62 kgha ⁻¹ ;	$K_1K_1 K_2$ and K_3 and	re 0,50, 75 and 100 l	kgha ⁻¹	
LSD 0.05	P: 0.02	K: 0.03	P K: 0.04		

Table 2. Effect of P and K on P uptake (kg ha⁻¹) by pea shoots+roots

See Fig. 1 foot notes

4.2.1.2. P uptake by seeds (Table 3)

Results were rather similar to those of roots + shoots. Application of phosphorus and potassium increased of P uptake in seeds (Table 3). The highest of 19.11 kg ha⁻¹ resulted from application of P_2K_2 which caused more than 49–fold over the un-

fertilized plants (P_0K_0). These findings agree with those reported by **Zafar** *et al.*, (2011) who found that P uptake in seeds of common beans increased 37 to 197 % by application of P fertilizer combined with poultry manure.

Table 3. Effect of P and K on P uptake (kg ha⁻¹) in pea seeds.

	\mathbf{K}_{0}	K_1	\mathbf{K}_2	K ₃	
P ₀	0.38	1.53	2.50	4.20	2.15
P_1	3.62	4.81	4.08	6.64	4.79
P_2	6.50	8.18	12.56	19.11	11.59
Mean	3.50	4.84	6.38	9.98	6.18
See footnotes	s of Table 2 for treatm	nent designations			
LSD 0.05	P: 0.02	K: 0.03	P K:0.05		
See Fig. 1 for	ot notes				-

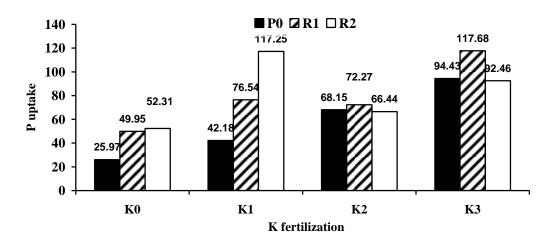
See Fig. 1 foot notes

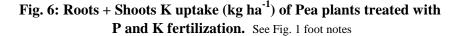
4.2.2. Potasium:

4.2.2.1. K uptake by Roots + Shoots: (Figure 6)

Data in Fig. 6 show that P and K increased K uptake by roots and shoots. The highest of 117.68 kg ha^{-1} by roots and shoots occurred by application of P_1K_3 . The lowest of 25.97 Kg ha^{-1} occurred with the

non-fertilized P_0K_0 . These results agree with those reported by **El-Sharkawy** (2013) who found that K combined with yeast extract increased peas vegetative growth and **Balpande** *et al.* (2016) who found that vegetative growth of pea plants increased with K application.





4.2.2.2. K uptake seed (Figure 7)

Application of P and K increased K uptake by pods and seeds. The highest uptake by pods and seeds (29.03 Kg ha⁻¹, 52.72 Kg ha⁻¹) was by P_2K_3

while the lowest (3.72 Kg ha⁻¹, 2.45 Kg ha⁻¹) was by the non-fertilized. These results are similar to those by **Ismail** *et al.* (2017) who spraying pea plants with K humate and obtained enhanced plant growth.

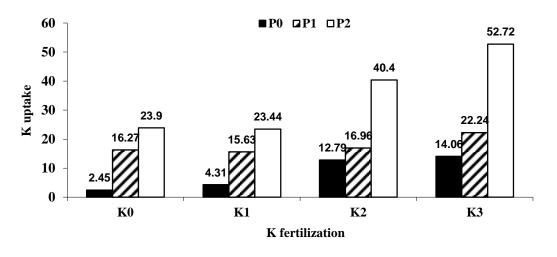


Fig. 7: Seeds K uptake (kg ha-1) of Pea plants treated with P and K fertilization. See Fig. 1 foot notes

Conclusion:

Appropriate use of P and K contributes to the achievement of sustainable pea crop production and quality. Maintaining an optimal nutritional status of P and K is essential for pea plants to resist biotic and abiotic stress.

References

- Abdullah, F. 2014. Effect of different levels of nitrogen, phosphorus and potassium on natural nodulations of broad beans in land reclamation. Kufa J. Agric. Sci. 2:91-114
- Adams, E. and Shin, R. 2014. Transport signaling and homeostasis of potassium and sodium in plants. J. Integr. Plant Biol. 56:231-249.
- Ahemad, M. and Khan, M.S. 2011. Effect of tebuconazole-tolerant and plant growth promoting Rhizobium isolate MRP1 on pea-*Rhizobium* symbiosis. Sci. Hort. 129: 266-272.
- Arif, M, Ali, S., Shah, A. Javed N. and Rashid A. 2005 . Seed priming maize for improving emergence and seedling growth. Sarhad J. Agric. 21(4):539-543
- Balpande, S.S., Sarap, P.A. and Ghodpage, R.M. 2016. Effect of potassium and sulphur on nutrient uptake, yield and quality of pigeon pea (*Cajanus cajan*). Agric. Sci. Digest. 36 (4): 323-325.
- Barakat, M.A.S., Osman, A.S., Semida, W.M. and Gyushi, M.A.H. 2015. Influence of potassium humate and ascorbic acid on growth, yield and chemical composition of common bean (*phaseolus vulgaris* L.) Grown under reclaimed soil conditions. Inter. J. Acad. Res. 7(1): 192-199.

- **Carter, M.R. and Gregorich, E.G. 2008.** Soil sampling and methods of analysis. Canadian Soc. Soil Sci., 2nd Ed.
- Das., K. C., Misra, A. and Pandey, J. 1975. Split application of potash for rice. Ind. Potash. J. 1:13-16.
- EL-Desuki, M.M., Hafez, M., Mahmoud, A.R. and Abdal-Alla, F.S. 2010. Effect of organic and bio fertilizers on the plant growth, green pod yield quality of pea. Inter. J. Acad. Res. 2(1): 87-92.
- Elsharkawy, G.A. 2013. Growth, yield and chemical composition of peas (*Pisum sativum*) as affected by potassium levels and different methods of yeast application. Alexandria Sci. Exch. J. 34(4): 360-368.
- Estefan, G., Sommer, R. and Ryan, J. 2013. Methods of soil, plant and water analysis: A manual for the West Asia and North Africa regions. Int. Center Agric. Res.in Dry Areas (ICARDA), 3rd Ed.
- Evans, H.J. and Wildes, R.A. 1971. Potassium and Its Role in Enzyme Activation. In: Evans, H.J. and Wildes, R.A., Eds., Potassium in Biochemistry and Physiology, International Potash Institute, Berne, 13-19.
- Ezzat, Z.M., Khalil, K.M. and Khalil, A.A. 2005. Effect of natural potassium fertilizer on yield, yield components and seed composition of lentil in old and new reclamation lands. Egypt J. Applied Sci. 20:80-92.
- Hanafy, A.A.H., Nesiem, M.R., Hewedy, A.M. and. Sallam, H.E. 2010. Effect of some simulative compounds on growth, yield and chemical composition of snap bean plants grown under calcareous soil conditions. J. Am. Sci. 6(10):552-569.

- Ismail, E.E.M., Galal R.M., and Mahseb, M.E. 2017. Effect of some potassium sources on productivity and quality of pea under conditions of saline soil. J. Plant Produc., Mansoura Univ. 8(12): 1323–1328.
- Javaid, A., and Shah, M.B.M. 2010. Growth and yield response of wheat to EM (Effective microorganisms) and parthenium green manure. Afr. J. Biotech. 9:3378-3381.
- Karim, S., Uddin, F.M.J., Rashid, H.O. and Hadiuzzaman, M. 2020. Effect of phosphorus and potassium on the growth and yield of French bean. J. Sci. Agric. 4:108–112.
- Khan, A., Gurmani, A., Khan, M.Z., Hussain, F., Akhtar, M.E. and Khan, S. 2012. Effect of humic acid on the growth, yield, nutrient composition, photosynthetic pigment and total sugar contents of peas (*Pisum sativum L*). J. Chem. Soc. Pakistan 35(1): 206-211.
- Kona, R.S.O., Mushimiyimana, D. and Kamao, P.A. 2020. The effect of phosphorus and potassium fertilizers on the growth and yield of yellow grams (*Vigna radiata L.*). Inter. J. Multidisciplinary Res. Develop. 7(7): 44-51.
- **Loguerre, G. 2008.** Plant phenology and genetic variability in root and nodule development strongly influence genetic structuring of Rhizobium leguminous arum biovarviciae populations nodulating pea. New Phytol, 179: 224-235.
- Lu, Z., Lu, J., Pan, Y., Lu, P., Li, X., Cong, R. and Ren, T. 2016. Anatomical variation of mesophyll conductance under potassium deficiency has a vital role in determining leaf photosynthesis. Plant Cell Environ 39:2428-2439.
- Mishra, A., Prasad, K. and Rai, G. 2010. Effect of bio-fertilizer inoculations on growth and yield of dwarf field pea (*Pisum sativum* L.) in conjunction with different doses of chemical fertilizers. J. Agron. 9(4):163-168.
- Mourice, K.S. and Tryphone, G.M. 2012. Evaluation of common bean (*phaseolus vulgaris* L.) genotypes for adaptation to low phosphorus. Inter. Scho. Res. Inter. Scho. Res. Network 2012: 1-9.
- **Pettigrew, W.T. 2008.** Potassium influences on yield and quality production for maize wheat soybean and cotton. Physiol Plant 133:670-681.
- **Pizzeghello, D., Nicolini, G. and Nardi. S. 2001.** Hormone-like activity of humic substances in Fagus sylvaticaeforests. New Phytologist, 51: 647-657.

- **Rengel, Z. and Damon P.M. 2008.** Crops and genotypes differ in efficiency of potassium uptake and use. Physiol Plant 133:624-636.
- **Russo, R.O. and Berlyn, G.P. 1990.** The use of organic bio-stimulants to help low input sustainable agriculture. J. Sustainable Agric. 1: 19 42.
- Saxena, K.K., Srivastava, A. and Singh, R.B. 2003. Response of French bean to nutrients application (NPK) in relation to physiological and their consequent effect on yield. J. Farm Sci. 12(2): 150-152.
- Shafeek, M.R., El-Zeiny, O. Z.H. and Ahmed, M.E. 2005. Effect of natural phosphate and potassium fertilizer on growth, yield and seed composition of pea plant in new reclaimed soil. Asian J. Plant Sci. 4(6): 608-612.
- Shedeed, I.S., Fawzy, Z.F. and El-Bassiony, A.M. 2018. Nano and mineral selenium foliar application effect on pea plants (*Pisum sativum* L.). Biosci. Res. 15:645-654.
- Tesfaye, M., Liu, J., Allan, D.L. and Vance, C.P. 2007. Genomic and genetic control of phosphate stress in legumes. Plant Physiol. 144: 594-603.
- **Tsvetkova, G.E. and Georgiev, G.I. 2007.** Changes in phosphate fractions extracted from different organs of phosphorus starved nitrogen fixing pea plants. J. Plant Nutr. 30:2129-2140.
- Vural, H., Esiyok, D. and Duman, I. 2000. Kultur Sebzeleri. Ege Universitesi Ziraat Fakultesi Yayini, Izmir (Tr).
- White, P.J. 2013. Improving potassium acquisition and utilisation by crop plants. J. Plant Nutr. Soil Sci. 176:305-316.
- Yildirim, E., Karlidag, H. and Turan, M. 2009. Mitigation of salt stress in strawberry by foliar K, Ca and Mg nutrient supply. Plant Soil Environ. 55(5): 213-221.
- Zafar, M., Abbasi, M.K., Rahim, N., Khaliq, A., Shaheen, A., Jamil, M. and Shahid, M.
 2011. Influence of integrated phosphorus supply and plant growth promoting rhizobacteria on growth, nodulation, yield and nutrient uptake in *Phaseolus vulgaris*. African J. Biotech. 10(74): 16793-16807.
- Zhao, D., Oosterhuis, D.M. and Bednarz, C.W. 2001. Influence of potassium deficiency on photosynthesis chlorophyll content and chloroplast ultrastructure of cotton plants. Photosyn. 39:103-109.
- Zorb, C., Senbayram, M. and Peiter, E. 2014. Potassium in agriculture-status and perspectives. J. Plant Physiol. 171:656-669.

إستجابة نبات البازلاء المنزرع فى أرض رمل لحامض الفوسفوريك وهيومات البوتاسيوم تحت الرى بالتنقيط محد أشرف هيكل¹، محد السيد هاشم²

¹ قسم بحوث الأراضى والمياه، مركز البحوث النووية، هيئة الطاقة الذرية المصرية، مصر ² قسم البحوث النباتية، مركز البحوث النووية، هيئة الطاقة الذرية المصرية، مصر

لتحديد تأثير حامض الفوسفوريك وهيومات البوتاسيوم على نبات البازلاء تحت الري بالتنقيط، أجريت تجربة حقلية على البازلاء تحت الري بالتنقيط خلال عام 2020 لتقييم توليفات مختلفة من حمض الفوسفوريك من صفر، 31 و 62 كجم فوسفور لكل هكتارو هيومات البوتاسيوم من صفر، 50، 75 و 100 كجم بوتاسيوم لكل هكتار تعطى من خلال النقاطات. أظهرت النتائج أن المعاملة P₆₂K₁₀₀ اعطت محصول عالى (3.66 مججم هكتار⁻¹) .كانت المعاملة الأكثر كفاءة لامتصاص الفوسفور بواسطة البذور هي تسميد نباتات البازلاء الخضراء بـ 62 كجم من الفوسفور و 100 كجم من البوتاسيوم للهكتار. بارتفاع معدل هيومات البوتاسيوم وحامض الفوسفوريك في التربة الرملية منخفضة الخصوبة تحت الموسفور و 100 كجم من البوتاسيوم للهكتار. بارتفاع معدل هيومات البوتاسيوم وحامض الفوسفوريك في التربة الرملية منخفضة الخصوبة تحت الرى باتنفيط إزداد محصول الوزن الطازج للقرون. أشارت هذه النتائج إلى أن التداخل ما بين الفسفور والبوتاسيوم تحت ظروف التربة الجافة وغير الخصبة في صورة مصادر غير تقليدية يعزز نمو وإنتاج نبات البازلاء.